#### FDOT District Six – 95 Express Monthly Operations Report July 2009



## <u>Summary of Monthly Operations – July 2009</u>

#### General

In July 2009 the 95 Express Lanes:

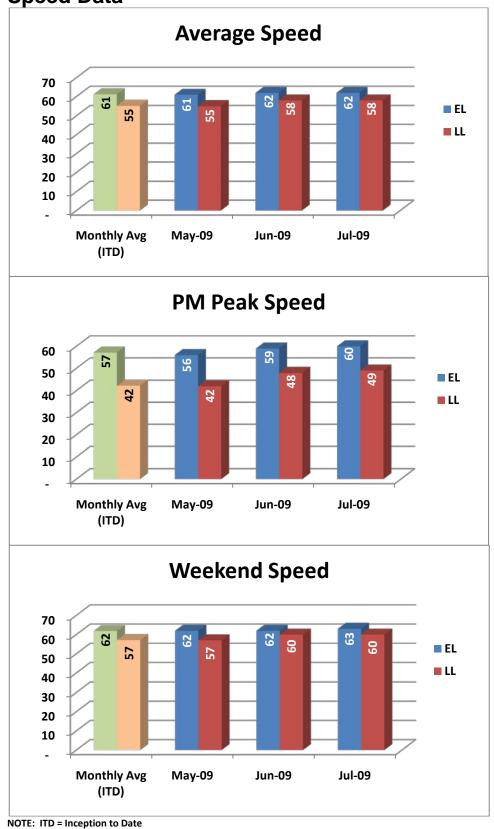
- ✓ Serviced 622,899 vehicle trips bringing the total since opening (December 5, 2008) to 4,800,867.
- ✓ Had estimated monthly toll revenue of \$399,886 bringing the total revenue to date to approximately \$3.15 million.
- ✓ Tolls ranged from \$0.25 to the highest toll for the month of \$3.25.
  - Average weekday toll \$0.79
  - Average PM peak period (4pm to 7pm) toll \$1.67
  - o Average weekend toll \$0.25
  - Average off-peak weekday toll \$0.40
  - o Approximately 85% of the customers were charged \$1.50 or less.
- ✓ Average weekday traffic volume was 22,867, a 1.0% decrease over June.
- ✓ Average PM Peak Period (4pm to 7pm) traffic volume was 6,934, a 2.2% decrease over June.
- ✓ Operated 11 mph above the local lanes (LL) during the PM peak period (4pm to 7pm) and 4 mph greater overall.
- ✓ Operated above 45 mph 99.8% of the time.
- ✓ Remained open to motorist 95.7% of the time, while closed 3.6% due to planned construction and 0.7% due to non-recurring events.
- ✓ Reached a total of 7,100 registered vehicles.

July 2009 Statistics	Speed (mph)			Volume (vpd)	
	EL	LL	Δ	EL	LL
Average Weekday	-	-	-	22,867	97,980
Average PM Peak Period	60	49	11	6,934	18,803
Average Weekend Day	63	60	3	12,119	88,451



# **Operations/Traffic Statistics**

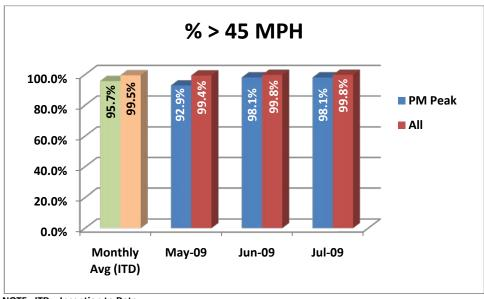
**Speed Data** 





# FDOT District Six – 95 Express Monthly Operations Report July 2009





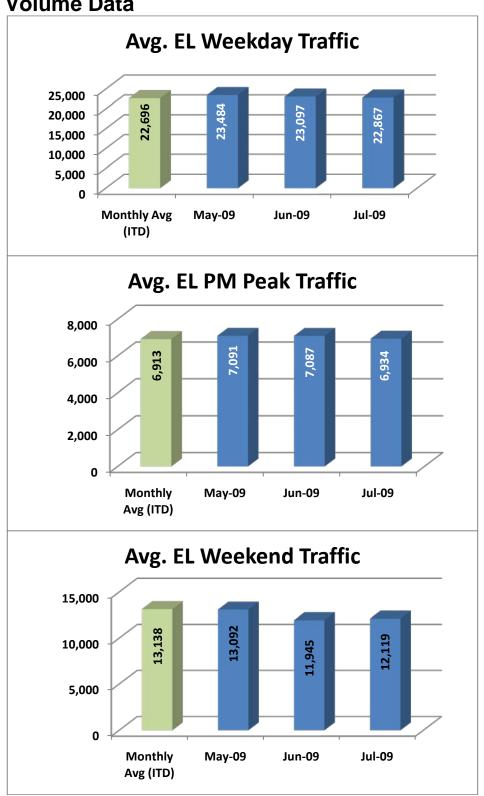
NOTE: ITD = Inception to Date





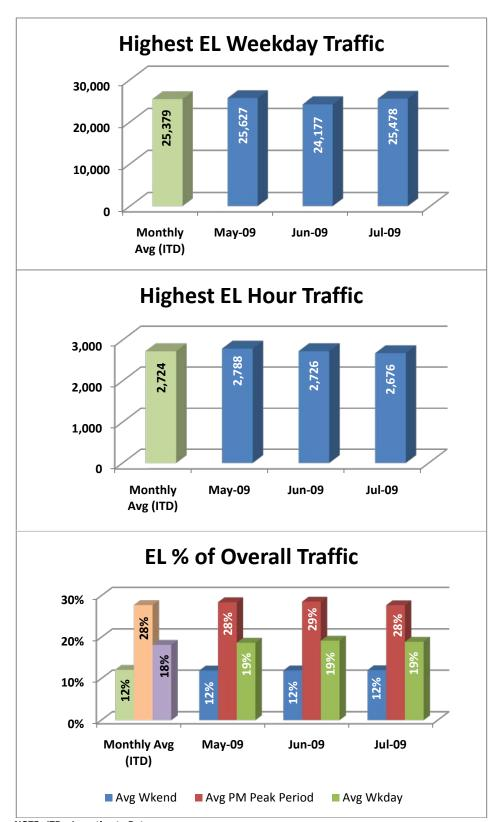
## **Operations/Traffic Statistics**

### **Volume Data**



NOTE: ITD = Inception to Date

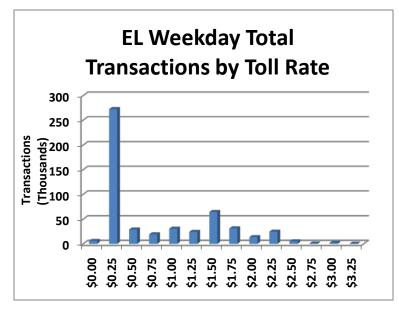




# FDOT District Six – 95 Express Monthly Operations Report July 2009



## **Revenue/Tolls Statistics**



Toll ranges \$0.25 to \$3.25

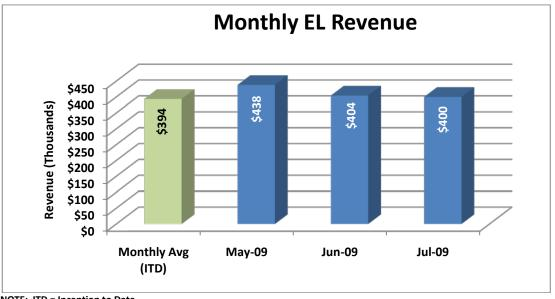
Average weekday toll charged was \$0.79

Average weekday PM peak period (4-7) toll charged was \$1.67

Average weekend toll charged was \$0.25

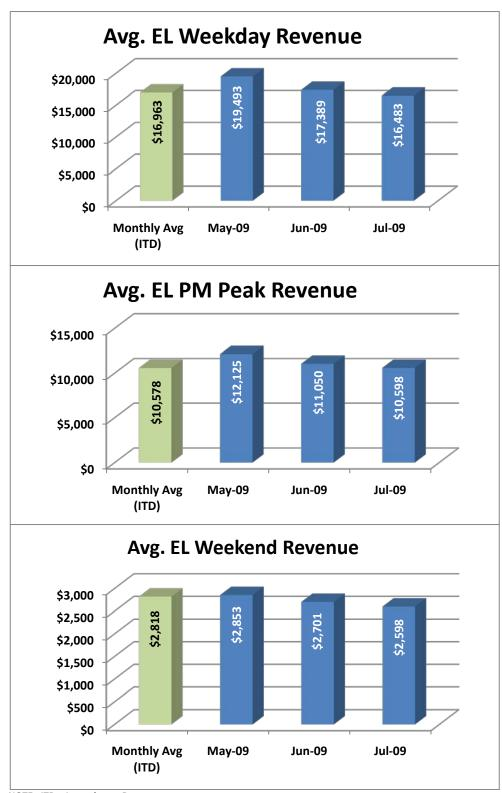
Average weekday off-peak hours (all hours except for 4-7) toll charged was \$0.40

Most frequently charged weekday PM peak period (4-7) toll rate was \$1.50



NOTE: ITD = Inception to Date





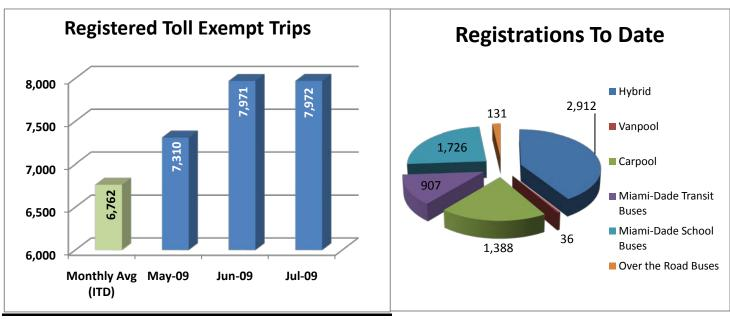
NOTE: ITD = Inception to Date

# FDOT District Six – 95 Express Monthly Operations Report July 2009



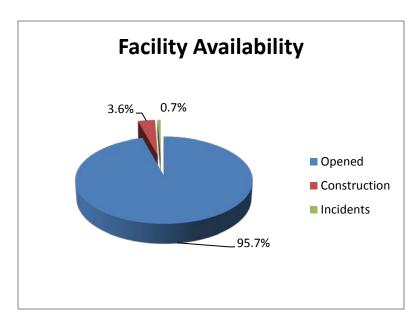
### Registrations—Toll Exempt Trips

The total registrations through July 2009 was 7,100. There were 7,972 registered toll exempt vehicle trips for the month of July.



NOTE: ITD = Inception to Date

### **Facility Availability**



The 95 Express Lanes were open to motorist 95.7% of the time, while closed 3.6% due to planned construction and 0.7% due to non-recurring events.

#### FDOT District Six – 95 Express Monthly Operations Report July 2009



### **Enforcement**

The Florida Highway Patrol (FHP) conducts visual enforcement with the 95 Express Lanes. The first graph represents the total percentage breakdown of all citation categories for calendar year 2009. The second graph represents monthly High Occupancy Vehicle (HOV) and Toll violations.

