

#### FDOT District Six – 95 Express Monthly Operations Report March 2010



### **Summary of Monthly Operations – March 2010**

### General

On January 15, 2010 the 95 Express Lanes began its southbound operations. This monthly report has been modified to reflect both directions of traffic with all corresponding performance measures. In total, the 95 Express Lanes:

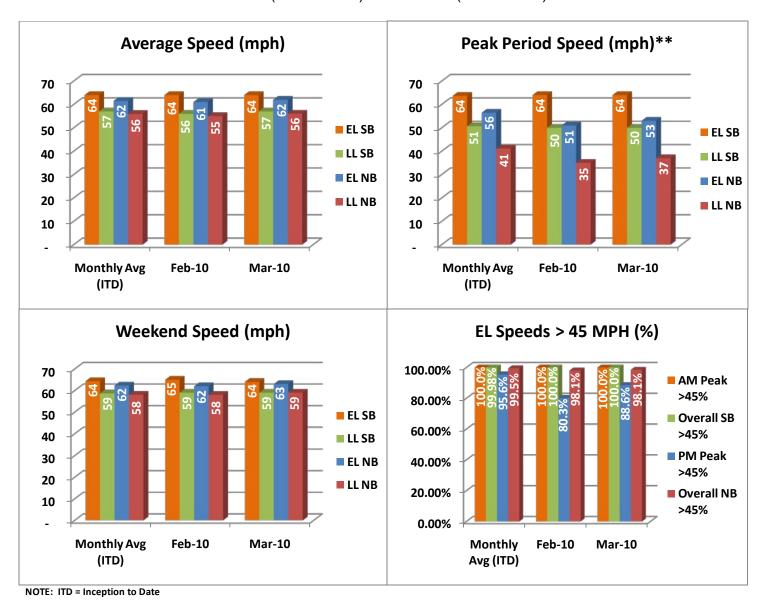
- ✓ Serviced 1,533,807 vehicle trips in March (3.91 million in 2010 to date), bringing the total since opening (December 5, 2008) to approximately 11.8 million trips.
- ✓ Had estimated monthly toll revenue of \$1.35 million in March (\$3.20 million in 2010 to date) bringing the total revenue to date to approximately \$8.46 million.
- ✓ Increased to a total of 8,091 registered vehicles.

March 2010 Statistics	<u>Southbound</u>				<u>Northbound</u>			
Trips	747,870				785,937			
Revenue	\$608,939			\$744,544				
Tolls								
- Range	\$0.00 - \$3.50			\$0.00 - \$5.75				
- Avg. Weekday	\$1.00				\$1.18			
- Avg. Peak Period**	\$1.70				\$2.51			
- Avg. Weekend	\$0.30				\$0.29			
- Avg. Off Peak	\$0.64			\$0.61				
- 85 <sup>th</sup> Percentile Weekday	\$1.75			\$2.25				
Volume (veh)	EL		LL		EL			LL
- Avg. Weekday	27,00	27,001		15,365	27,969		103,311	
- Avg. Peak Period**	7,715		2	20,366	8,12	4	18,018	
Speed (MPH)	EL	LL	•	Δ	EL	LL	•	Δ
- Avg. Overall	64	57		7	62	56	5	6
- Avg. Peak Period**	64	50		14	53	37		16
Operated Above 45 MPH	100.0%				98.6%			
Remained Open to Motorists	71.9%				76.3%			
Closed due to Planned Construction	27.9%				22.9%			
Closed due to Non-recurring Events	0.2%				0.7%			
EL (Express Lanes); LL (Local Lanes)  **Peak Period is defined as 6-9 AM (southbound) a	ınd 4-7 PM (	northbo	und).					



### **Operations/Traffic Statistics** - Speed Data

\*\* Peak Period is defined as 6-9 AM (southbound) and 4-7 PM (northbound).

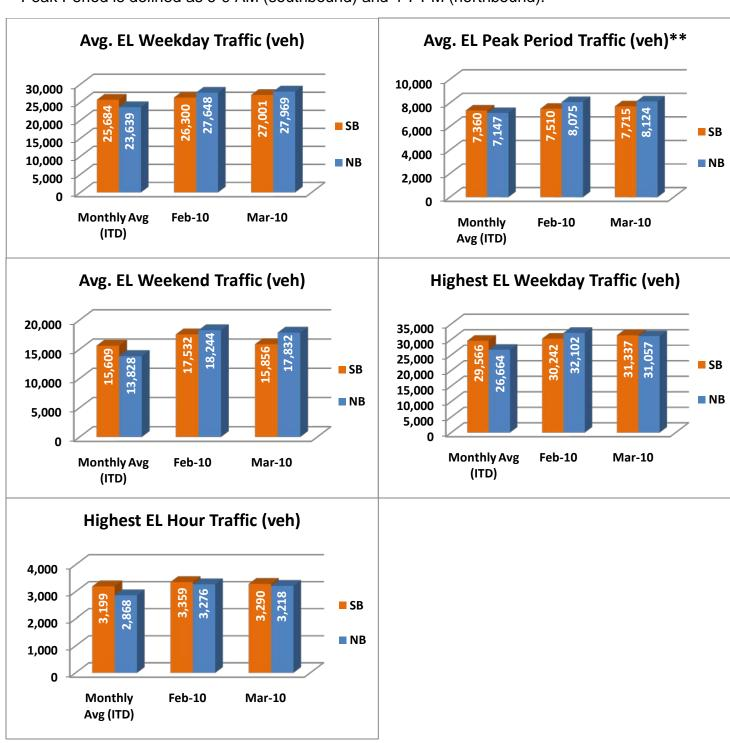


# FDOT District Six – 95 Express Monthly Operations Report March 2010



### **Operations/Traffic Statistics** - Volume Data

\*\* Peak Period is defined as 6-9 AM (southbound) and 4-7 PM (northbound).



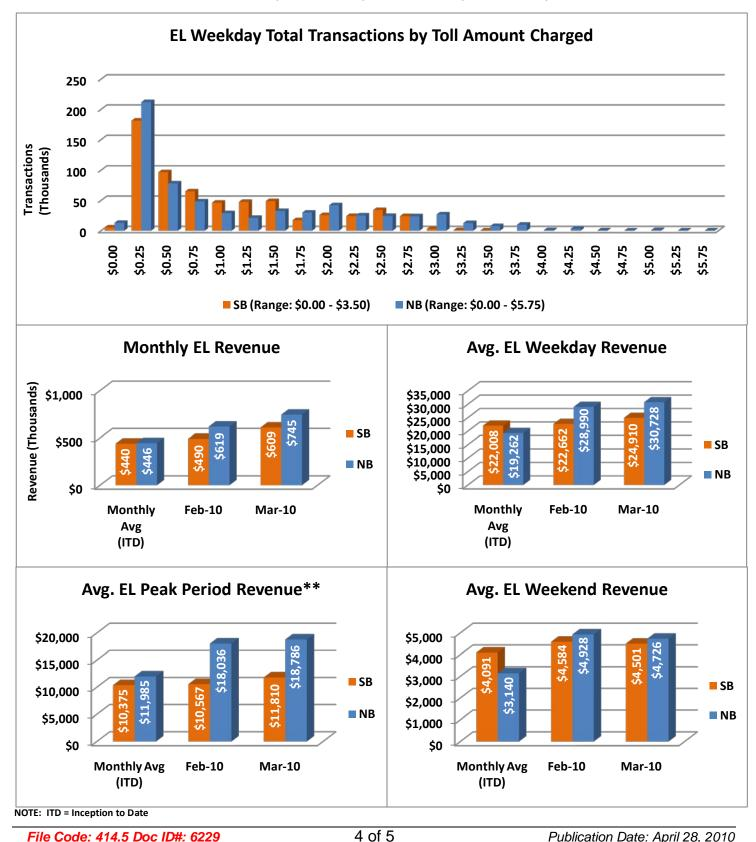
File Code: 414.5 Doc ID#: 6229

#### FDOT District Six – 95 Express Monthly Operations Report March 2010



## **Revenue/Tolls Statistics**

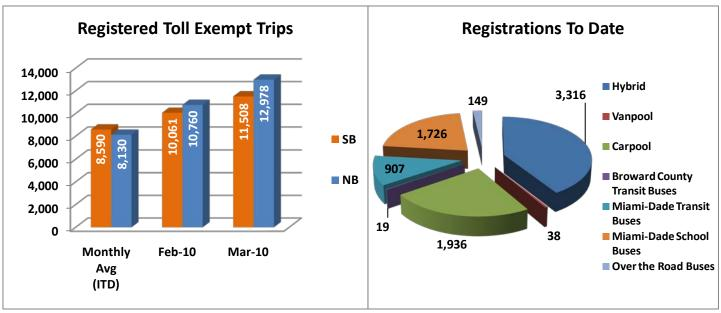
\*\* Peak Period is defined as 6-9 AM (southbound) and 4-7 PM (northbound).





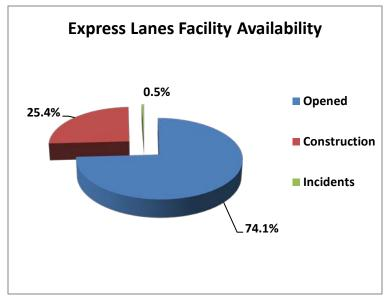
### Registrations—Toll Exempt Trips

The total registrations through March 2010 was 7,946. There were 20,821 total registered toll exempt vehicle trips for the month of March.



#### NOTE: ITD = Inception to Date

### **Facility Availability**



The entire 95 Express Lanes (both directions) were open to motorists 74.1% of the time, while closed 25.4% due to planned construction and 0.5% due to non-recurring events.

### **Enforcement**

File Code: 414.5 Doc ID#: 6229

This section is being revised. An updated report will be posted at such time that this section is complete.