



Summary of Monthly Operations – August 2010

General

On January 15, 2010 the 95 Express Lanes began its southbound operations. This monthly report has been modified to reflect both directions of traffic with all corresponding performance measures. In total, the 95 Express Lanes:

- ✓ Serviced 1,446,654 vehicle trips in August (11.04 million in 2010 to date), bringing the total since opening (December 5, 2008) to approximately 18.9 million trips.
- ✓ Had estimated monthly toll revenue of \$1.06 million in August (\$8.68 million in 2010 to date) bringing the total revenue to date to approximately \$13.9 million.

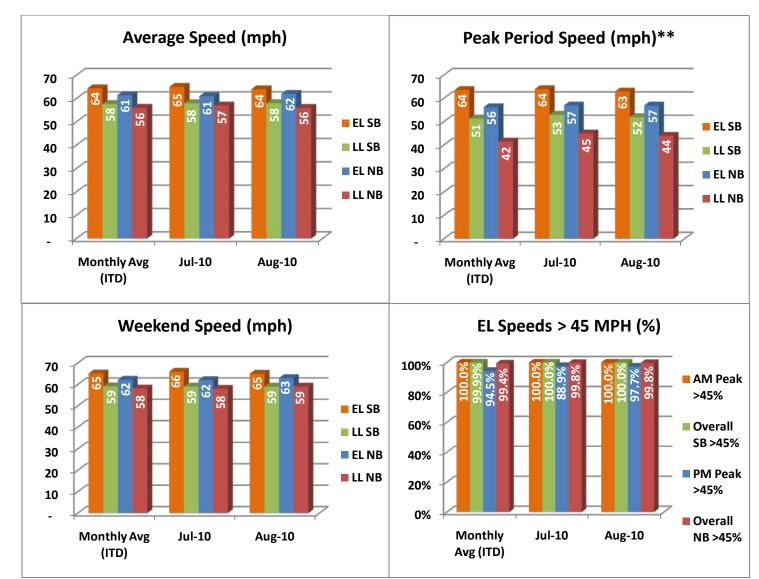
	708,9	944			727 7	710		
		708,944			737,710			
\$541,515			\$515,671					
\$0.00 - \$3.75			\$0.00 - \$4.75					
\$0.95			\$0.88					
\$1.69			\$1.87					
\$0.24				\$0.25				
\$0.56			\$0.43					
\$2.00				\$1.50				
EL			LL	EL		LL		
26,196	26,196		10,756	27,289		94,815		
7,506		1	9,962	8,277 17		7,983		
EL	LL	.	Δ	EL	LL	.	Δ	
64	58		6	62	56		6	
63	52		11	57	44		13	
100.0%				00.8%				
0.6%				1.0%				
	EL 26,190 7,506 EL 64 63	\$0.9 \$1.6 \$0.2 \$0.2 \$0.2 \$2.0 \$2.0 \$2.0 \$2.0 \$2.0	\$0.95 \$1.69 \$0.24 \$0.56 \$2.00 EL 1 26,196 11 7,506 1 EL 11 64 58 63 52 100.0% 95.1% 4.3% 0.6%	\$0.95 \$1.69 \$0.24 \$0.56 \$2.00 \$2.00 EL LL 26,196 110,756 7,506 19,962 64 58 6 63 52 11 100.0% 110 110 4.3% 0.6% 100	\$0.95 \$1.69 \$0.24 \$0.24 \$0.56 \$2.00 EL LL EL 26,196 110,756 27,28 7,506 19,962 8,272 7,506 19,962 8,272 [\$7,506 19,962 8,272 [\$7,506 19,962 8,272 [\$7,506 19,962 8,272 [\$100,756 19,962 8,272 [\$100,756 19,962 8,272 [] \$100,756 19,962 10 [] \$100,756 100	$\begin{array}{c c c c c c c } & & & & & & & & & & & & & & & & & & &$	$\begin{array}{c c c c c c } & & & & & & & & & \\ \hline & & & & & & \\ \hline & & & &$	

✓ Increased to a total of 8,377 registered vehicles.





Operations/Traffic Statistics - Speed Data



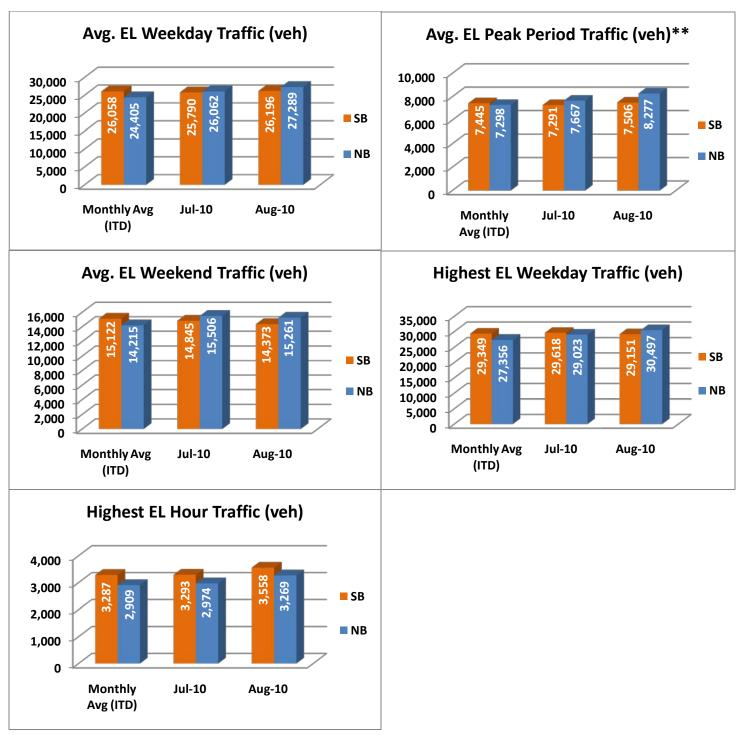
** Peak Period is defined as 6-9 AM (southbound) and 4-7 PM (northbound).

NOTE: ITD = Inception to Date





Operations/Traffic Statistics - Volume Data



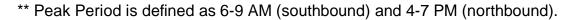
** Peak Period is defined as 6-9 AM (southbound) and 4-7 PM (northbound).

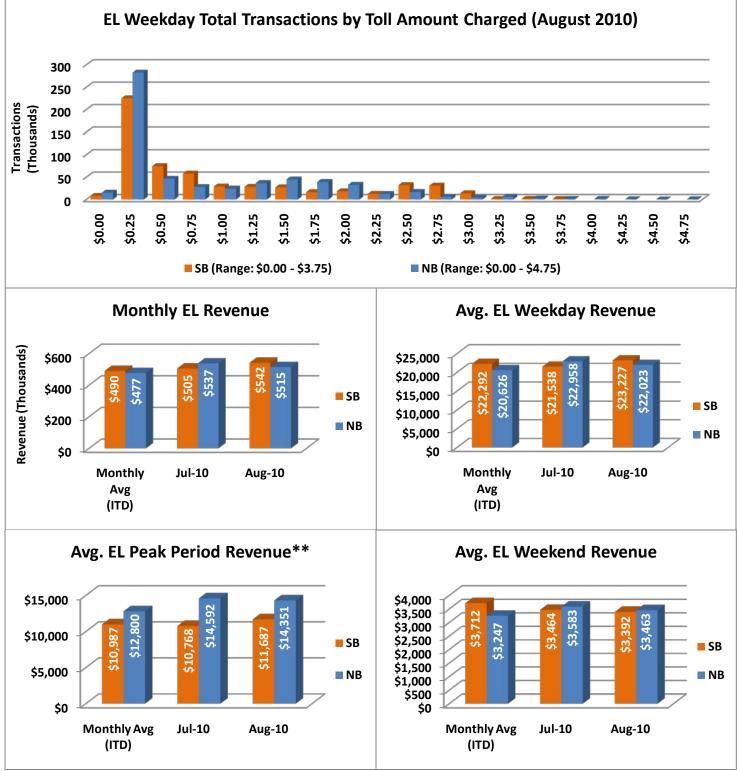
NOTE: ITD = Inception to Date





Revenue/Tolls Statistics





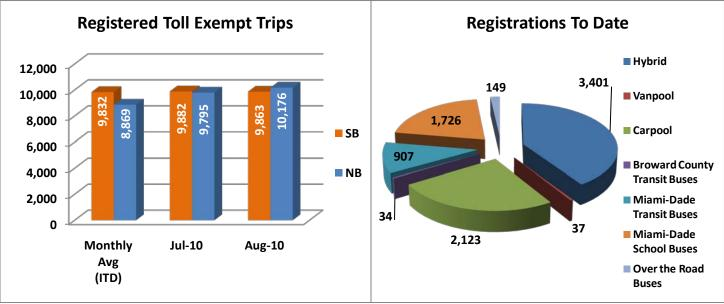
NOTE: ITD = Inception to Date





Registrations—Toll Exempt Trips

The total registrations through August 2010 increased to 8,377. There were 20,039 total registered toll exempt vehicle trips for the month of August.



NOTE: ITD = Inception to Date

Facility Availability



The entire 95 Express Lanes (both directions) were open to motorists 95.0% of the time, while closed 4.2% due to planned construction and 0.8% due to non-recurring events.